

SALES

QUOTES - CLONE A QUOTE

From the Sales Quotes listing screen you have access to the Clone Quote feature, which enables you to make a copy of a selected quote. The quote header details and the line items that have been cloned from the original quote can be edited or removed and new items can be added, as required and therefore saves the user valuable time.

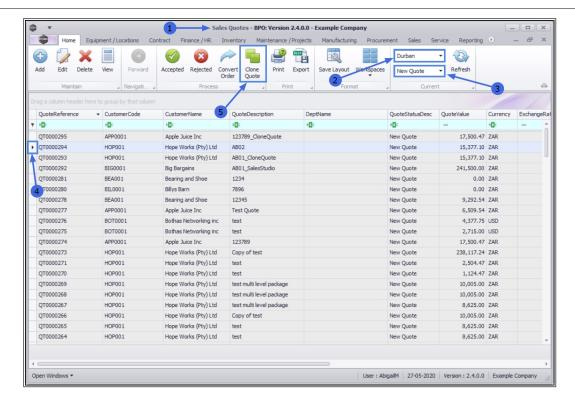
Ribbon Access: Sales > Quotes



- 1. From the *Sales Quotes* listing screen;
- 2. Select the *Site* that contains the quote to be copied
 - The example has *Durban* selected.
- 3. Select the *Status* that contains the quote to be copied (a quote can be cloned in any status),
 - The example has *New Quote* selected.
- 4. Click on the **row** of the quote you wish to clone.
- 5. Click *Clone Quote*.



Quotes - Clone a Quote



The nature of cloning a quote is to *save time* when creating new quotes for customers. On this basis, most of the details of the quote would remain the same, bar the Reference. However, you may wish to *edit* some of the details, for example, the *customer information*, the *discount amount* or *add* items, such as a warranty, to the quote.

EDIT QUOTE

1. The Add new Customer Quote screen will display.

CREATE REFERENCE

2. Ensure that a <u>new</u> *Reference* is typed for this quote. This is for internal use and is <u>very</u> important as it is used to find and identify the quote once it has been processed.



CUSTOMER AND FINANCIAL HEADER INFORMATION

 Change the Customer Heading or the Financial Heading information as required. If you need more information on how to edit the Quote Heading Information click on the link to be redirected to Quotes Edit Sales Quote.

LINK A CROSS REFERENCE

4. Follow the process to <u>link Cross Reference</u> details for the quote.



ADD / EDIT / DELETE LINE ITEMS

5. Individual Item Lines can be <u>added</u>, <u>edited or deleted</u> from the Items data grid as required.

APPLY SALES TEMPLATE / PROJECT METHODOLOGY

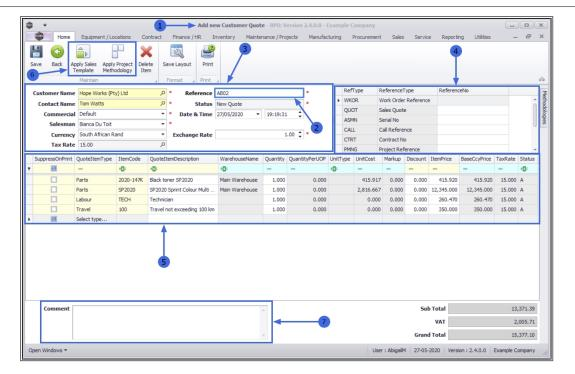
 You can apply a Sales Template which will be appended to the existing quote items, and / or Quotes - Apply Project Methodology to the cloned quote, if required.

ADD / EDIT A COMMENT

7. Add or make changes to the *Comment* for the new quote, if required. The comments field will pull through to the Sales Quote document when it is printed.



Quotes - Clone a Quote

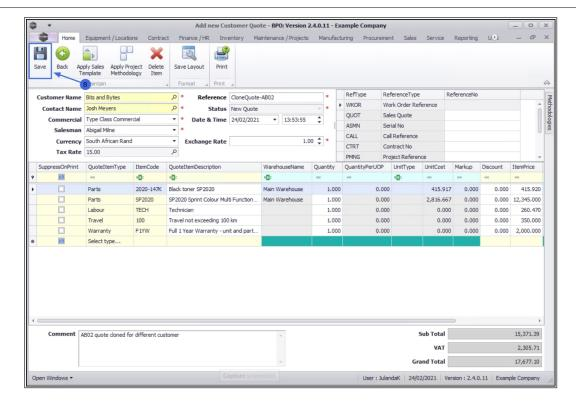


SAVE QUOTE

8. When you have finished editing the Customer Quote, click on Save.



Quotes - Clone a Quote



The Sales Quotes listing screen will be updated with the New Quote.

VIEW QUOTE IN CRM

The new cloned quote will pull through to *CRM* where you can Quotes - View Quote in CRM.

MNU.062.004