

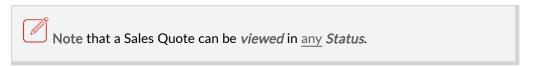
SALES

QUOTES - VIEW SALES QUOTE

Ribbon Access: Sales > Quotes



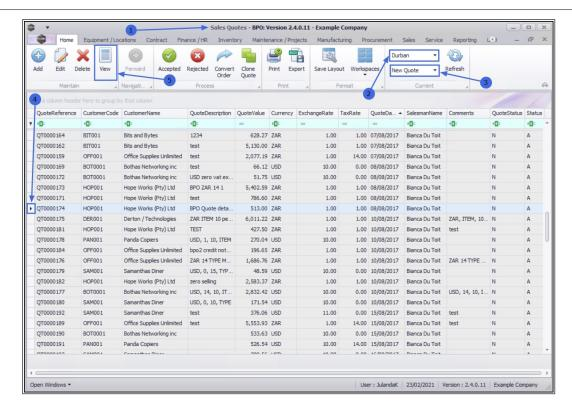
- 1. The *Sales Quotes* listing screen will display.
- 2. Select the Site the quote was created for.
 - The example has **Durban** selected.
- 3. Select the Status for the Sales Quote you wish to view.



- The example has **New Quote** selected.
- 4. Click on the **row** of the quote you wish to view.
- 5. Click on *View*.



Quotes - View Sales Quote



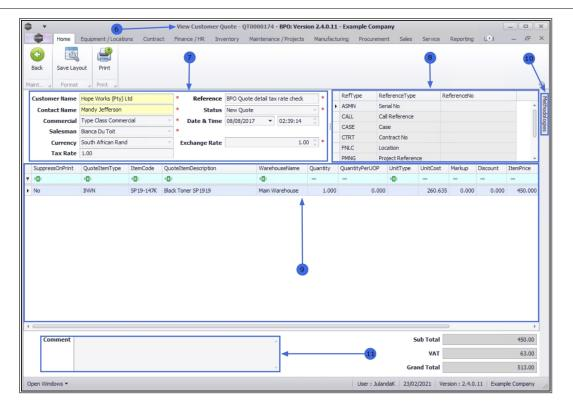
6. The View Customer Quote - QT[quote number] screen will display.

The Customer Quote contains:

- 7. The Customer Details frame,
- 8. The Related References frame,
- 9. The Quote Items frame,
- 10. The Methodologies tab and
- 11. The Comments field.



Quotes - View Sales Quote

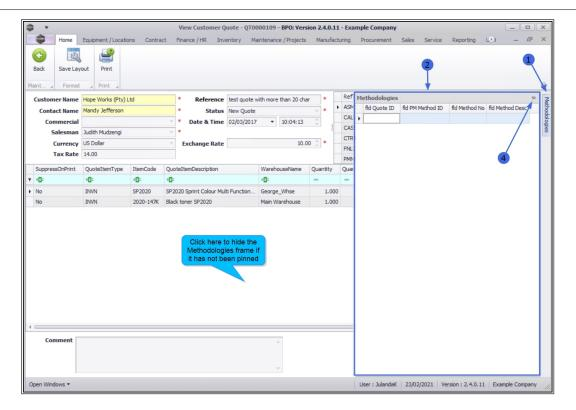


VIEW METHODOLOGIES

- 1. Click on the *Methodologies* tab, to expand the frame.
- 2. Any methodologies linked to the quote will be listed.
- 3. Clicking anywhere outside the Methodologies frame will *hide the frame*.
- 4. To keep the frame from closing, *pin the frame* to the screen by clicking on the pin button. Clicking on the pin again, will allow you to close the frame once again.



Quotes - View Sales Quote



Related Topics

• Print a Sales Quote

MNU.062.011