

CONTRACT

PRINT PERFORMANCE REPORT

From the Contract Listing screen, you can view Contract **Performance Reports** for customer machines that are on contract. This report provides cost and schedule performance data which can be used to identify issues and forecast future contract performance.

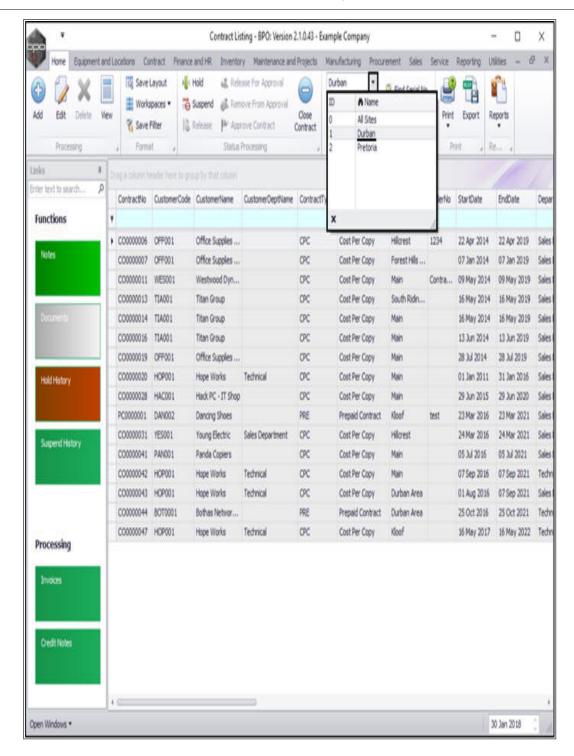
Ribbon Access: Contract > Contracts



The *Contract Listing* screen will be displayed.

- Select the *Site* that you wish to work in.
 - In this image *Durban* has been selected.



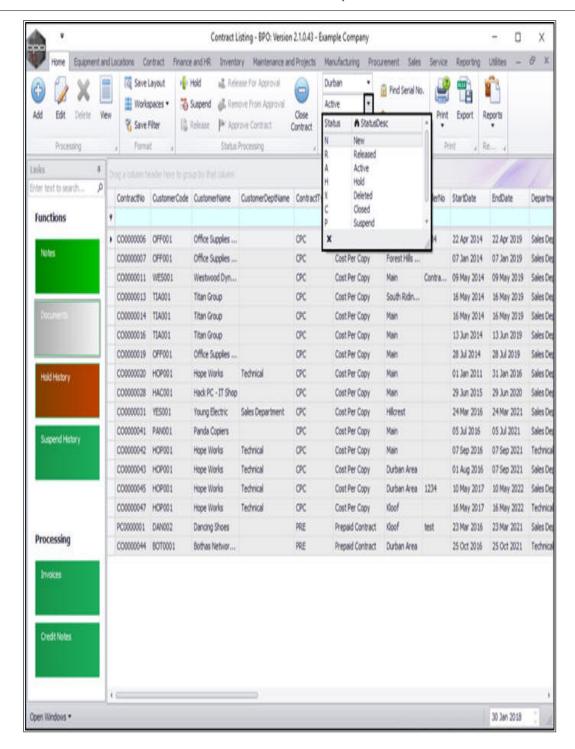


 Upon opening, this screen will default to the *Active* status, listing all the *Active* contracts for the selected site.



- Click on the *drop-down arrow* in the *status* field and select an alternative status if required.
 - Note: Contract Performance Reports can only be printed in the
 - ° New,
 - Released
 - Active
 - ° **Hold** and
 - ° **Suspend** states.







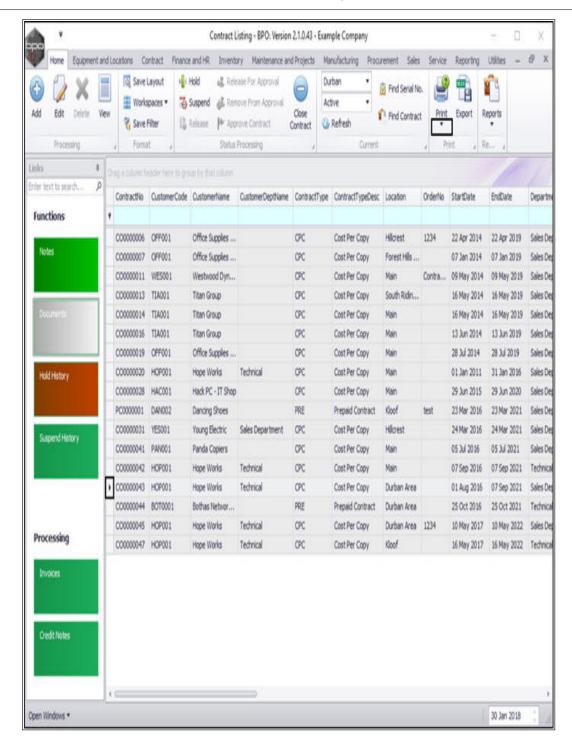
SELECT THE CONTRACT

• Select the *row* of the *contract* where you wish to print the contract Performance Report.

PRINT PERFORMANCE REPORT

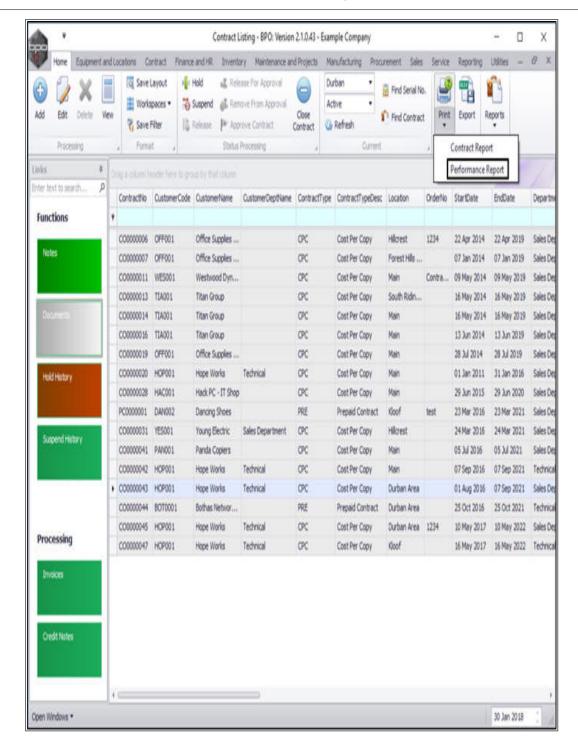
• Click on the **arrow** icon in the **Print** button.





From the Print drop-down menu displayed, click on *Performance Report*.



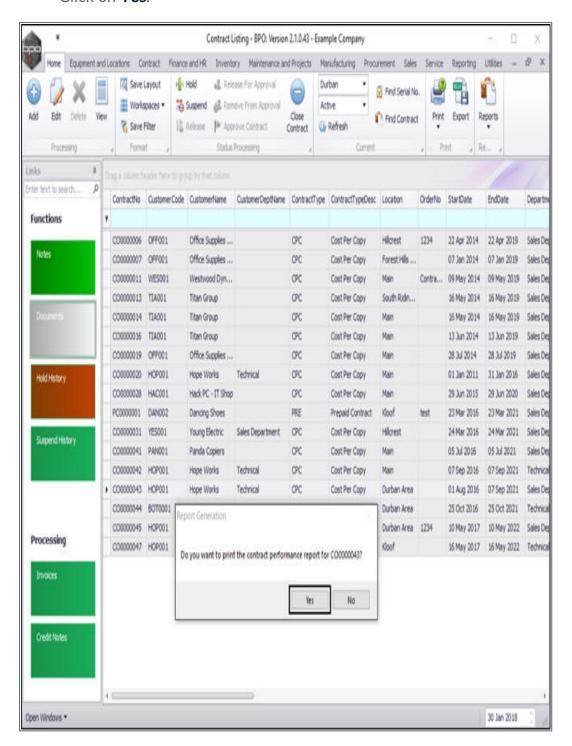


- A *Report Generation* message box will pop up asking;
 - Do you want to print the contract performance



report for []?

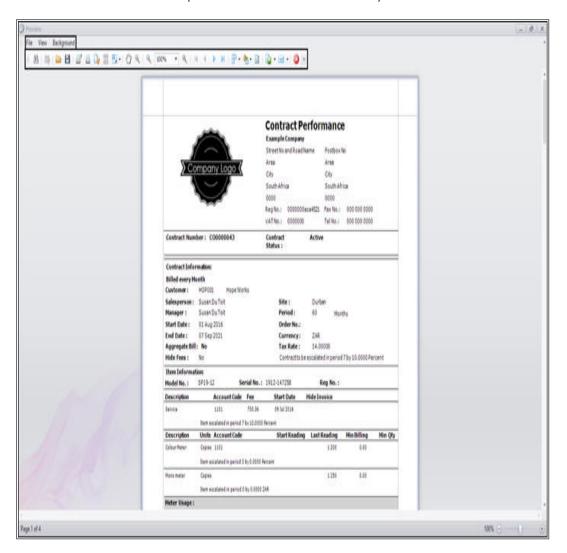
· Click on Yes.





VIEW CONTRACT PERFORMANCE REPORT

- The *Report Preview* screen will be displayed.
- From here you can View, Print, Export or Email the contract Performance Report.
- Close the Report Preview screen when you are done.



MNU.112.032