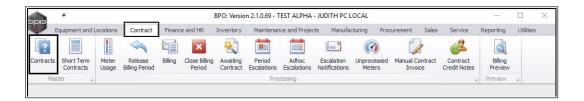


CONTRACTS

FIND CONTRACT BY CONTRACT NO.

This functionality helps you to find a contract by searching for the contract across multiple sites and states if, for example, you do not recall the site and or status of the contract.

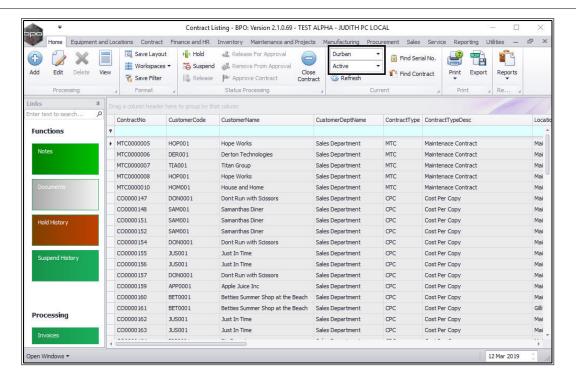
Ribbon Access: Contract > Contracts



The *Contract Listing* screen will be displayed.

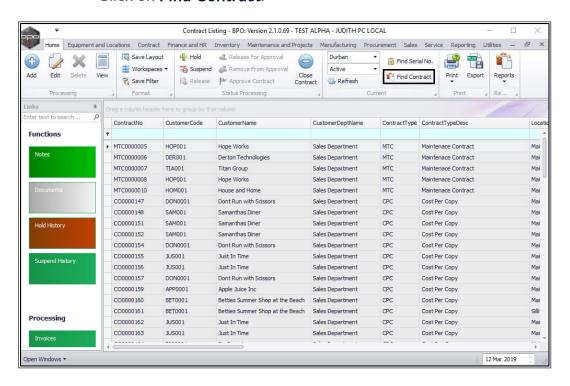
- The Site field will either auto populate with All Sites or the last
 Site that you selected when you worked in this screen. Upon opening this screen, the Status field defaults to the Active status.
 - Note: You do not need to change the Site or Status, the system will search for the contract number across all sites and states.





SELECT FIND CONTRACT

• Click on Find Contract.

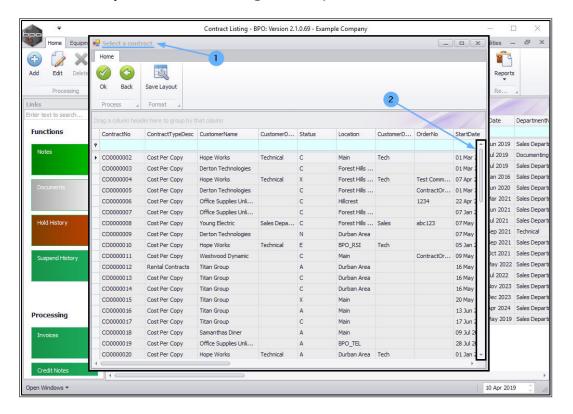


1. The **Select a contract** screen will pop up.

SCROLL TO FIND

Either,

2. **Scroll up** or **down** the data grid until you find the contract.

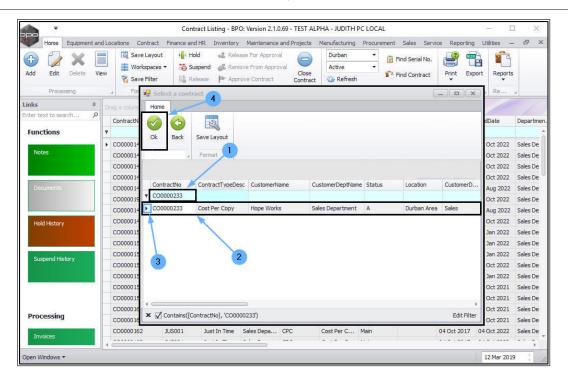


Or,

USE THE FILTER ROW

- 1. *Type in* the contract number you are looking for in the *filter row* below the *Contract No* header.
- 2. As you type, the system will search for the contract number and display the correct **row** in the data grid.
- 3. Ensure that the row is selected.
- 4. Click on *Ok*.

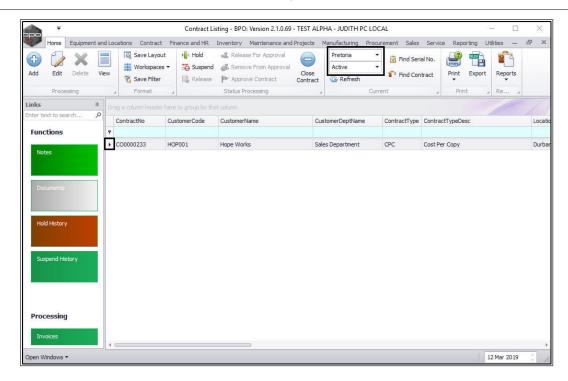




VIEW FOUND CONTRACT

- The selected contract will be displayed in the Contract Listing screen.
 - Note: The Listing screen will adjust the Site and Status fields according to the location of the found contract.
 - In this example, contract CO0000233 was found in the Pretoria site under the Active status.





MNU.112.044