

SERVICE

CLOSURE EXCEPTIONS - CREDIT A CALL

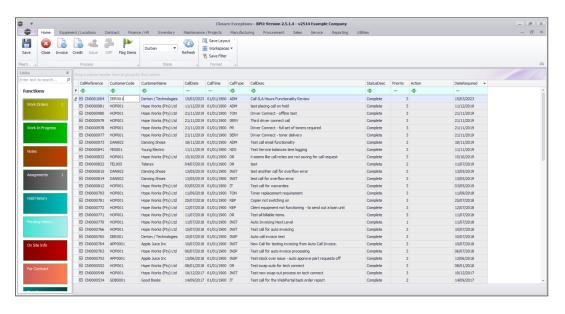
If you need to credit a call, you can add the Credit Note directly from the Closure Exception Listing screen.

SELECT THE CALL

Ribbon Select Service > Call Exceptions



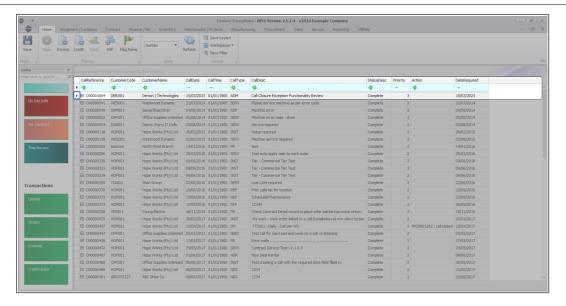
 The Closure Exceptions Listing screen will be displayed, listing all Completed calls with completed work orders that have closure exceptions.



• Click on the row selector in front of the call.

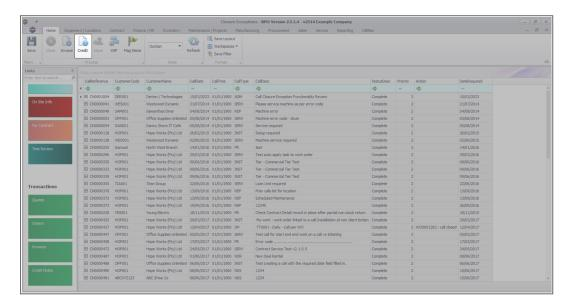


Service - Closure Exceptions - Credit Call



CREDIT THE CALL

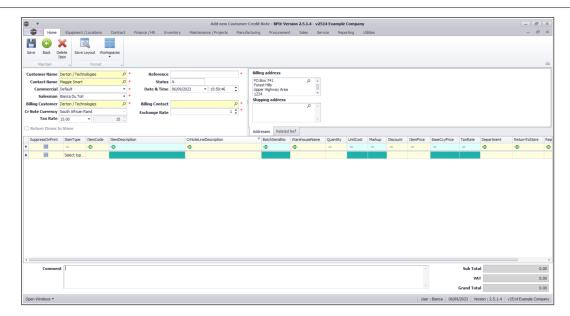
• Click on the Credit button.



• The **Credit Note** Maintain screen will open, listing the customer information.



Service - Closure Exceptions - Credit Call



For a detailed handling of this topic refer to Calls - Add a Credit Note

Related Topics

- Service Introduction to Call Closure Exceptions
- Service View Call Closure Exception Details
- Service Closure Exceptions View Call Details
- Service Closure Exceptions Invoice Call
- Service Closure Exceptions Credit Call
- Service Closure Exceptions Issue Stock
- Service Closure Exceptions WIP
- Service Closure Exceptions Flag Items

MNU.125.004