

# **SERVICE**

### **CLOSURE EXCEPTIONS - WIP**

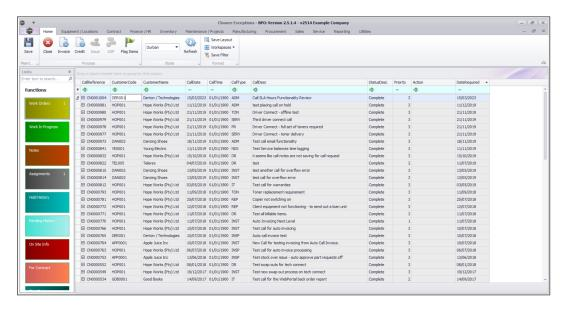
You can access the Call underlying Work Order WIP (Work In Progress) listing directly from the Closure Exception Listing screen.

## **SELECT THE CALL**

#### Ribbon Select Service > Call Exceptions



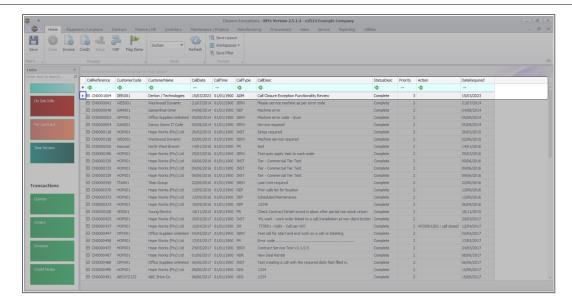
 The Closure Exceptions Listing screen will be displayed, listing all Completed calls with completed work orders that have closure exceptions.



• Click on the row selector in front of the call.

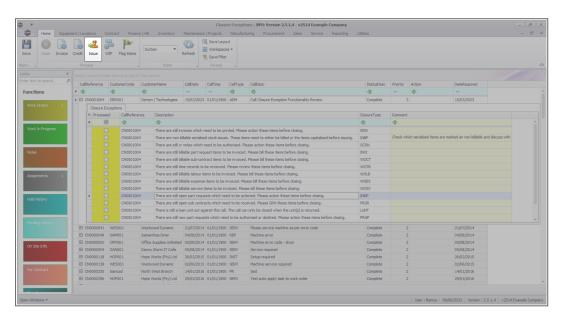


## Service - Closure Exceptions - WIP



### **VIEW WORK IN PROGRESS**

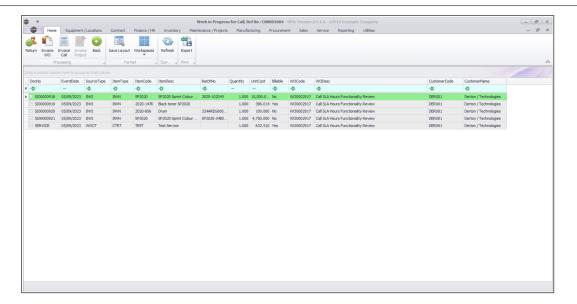
• Click on the WIP button.



• The **Work in Progress** Maintain screen will open, listing WIP items for the work orders underlying this call.



## Service - Closure Exceptions - WIP



For a detailed handling of this topic refer to Calls - Work in Progress (WIP)

### **Related Topics**

- Service Introduction to Call Closure Exceptions
- Service View Call Closure Exception Details
- Service Closure Exceptions View Call Details
- Service Closure Exceptions Invoice Call
- Service Closure Exceptions Credit Call
- Service Closure Exceptions Issue Stock
- Service Closure Exceptions WIP
- Service Closure Exceptions Flag Items

MNU.125.006