

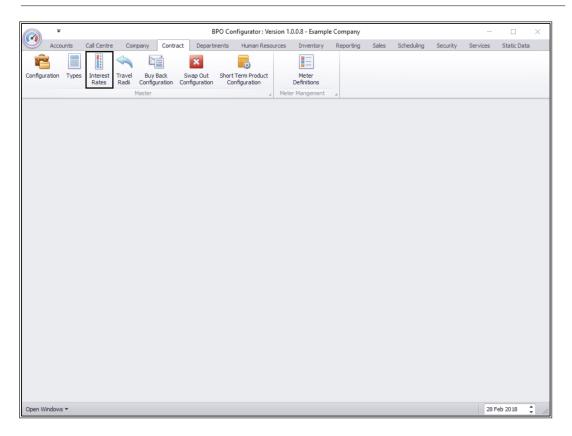
# CONTRACT

# **INTEREST RATE**

The interest rate is the amount a lender charges a borrower and is a percentage of the principal—the amount loaned. The interest rate on a loan is typically noted on an annual basis known as the annual percentage rate (APR).

Version Compatibility<sup>1</sup>

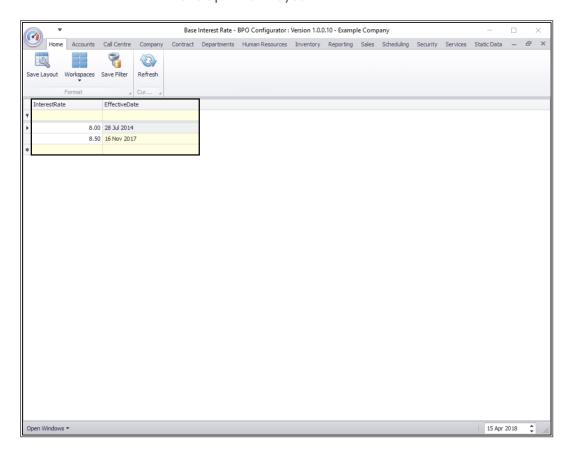
**Ribbon Access:** Configurator > Contract > Interest Rates



<sup>&</sup>lt;sup>1</sup> Prior BPO2 v2.5.0.8. For BPO v2.5.0.8 or higher - refer to "Update Interest Rate " on page 2



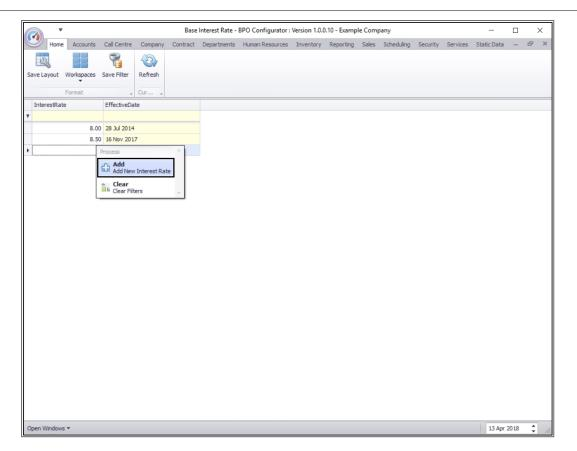
- The Base Interest Rate screen will be displayed.
  - Here you can view a list of the interest rates already set up on the system.



## **ADD INTEREST RATE**

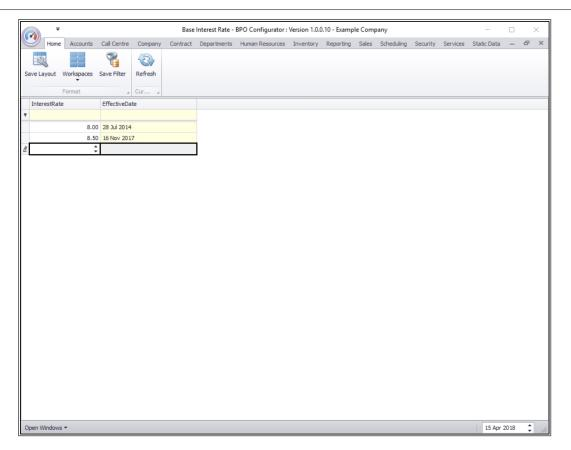
- Right click in any row of the Interest Rate data grid.
- A *Process* menu will pop up.
- Click on Add Add New Interest Rate.





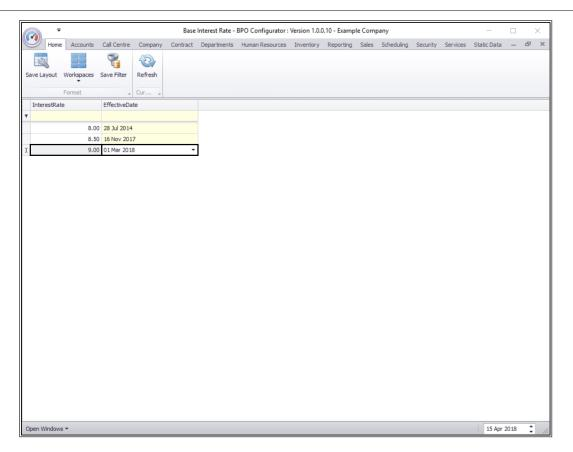
- Interest Rate: Click in the text box and either type in or use the arrow indicators to select the interest rate amount.
- Effective Date: Click in the text box and either type in or click on the drop-down arrow and use the calendar function to select the date from which you wish this rate to be effective.





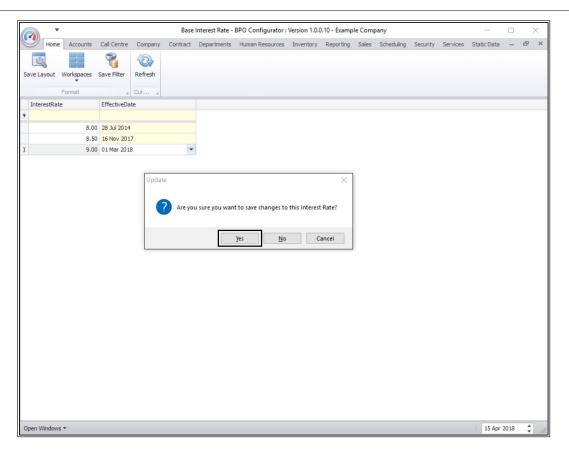
• When you have finished adding the new interest rate and effective date, press *Enter* on your keyboard.





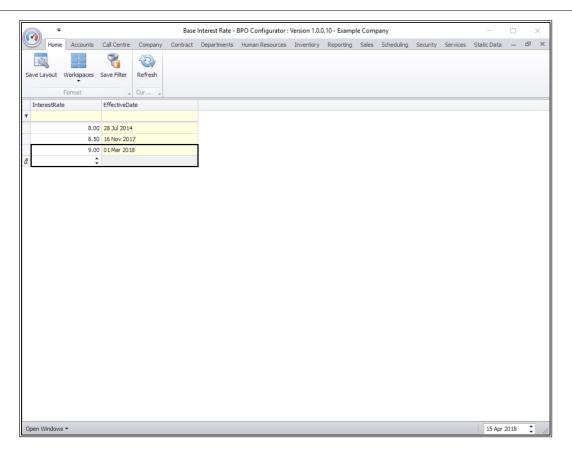
- An *Update* message box will pop up asking;
  - Are you sure you want to save changes to this Interest Rate?
- Click on Yes.





 The new interest rate will be saved and a new row will be added to the Interest Rate data grid.





### **Related Topics**

- Interest Rate Adjustment
- Rental Calculator

MNU.141.005