

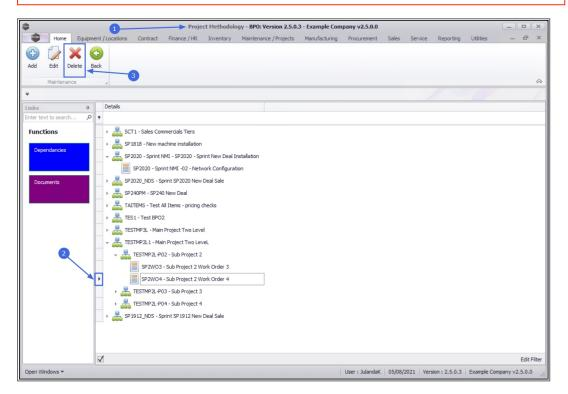
PROJECTS

STANDARD METHODOLOGY - DELETE A PROJECT METHODOLOGY

Ribbon Access: Maintenance / Projects > Standard Methodology



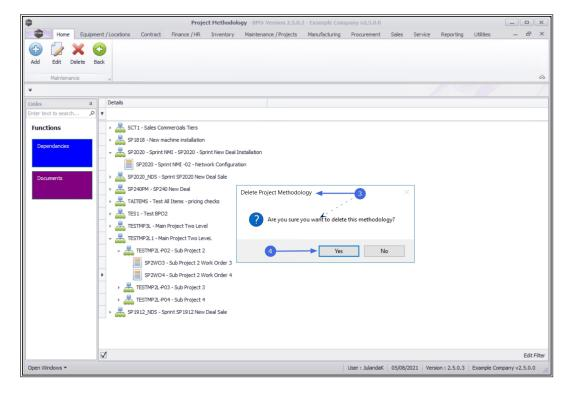
- 1. The *Project Methodology* screen will be displayed.
- 2. Click on the *row* of the Methodology layer you wish to remove.
- 3. Click on Delete.
- Short cut key: Right click to display the Maintenance menu list. Click on Delete.





Standard Methodology - Delete a Project

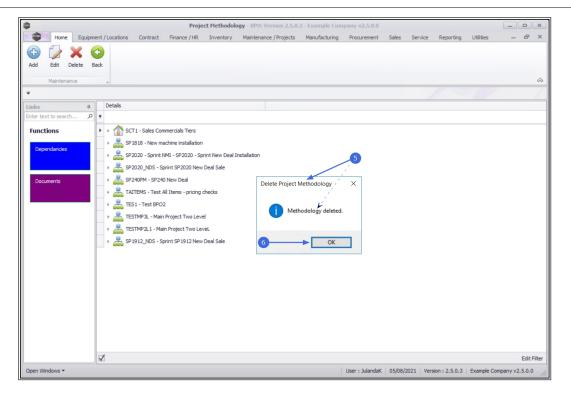
- When you receive the *Delete Project Methodology* message to confirm:
 - Are you sure you want to delete this methodology?
- 4. Click on Yes if you are certain about your selection.
 - Click on **No** to ignore the request.



- 5. When you receive the *Delete Project Methodology* message to confirm that;
 - · Methodology deleted.
- 6. Click on OK.



Standard Methodology - Delete a Project



MNU.153.011