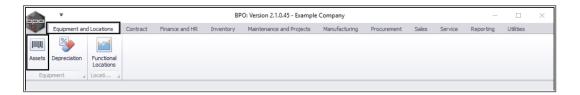


We are currently updating our site; thank you for your patience.

EQUIPMENT

ASSETS - VIEW (ASSET) EQUIPMENT DETAIL REPORT

Ribbon Access: Equipment and Locations > Assets

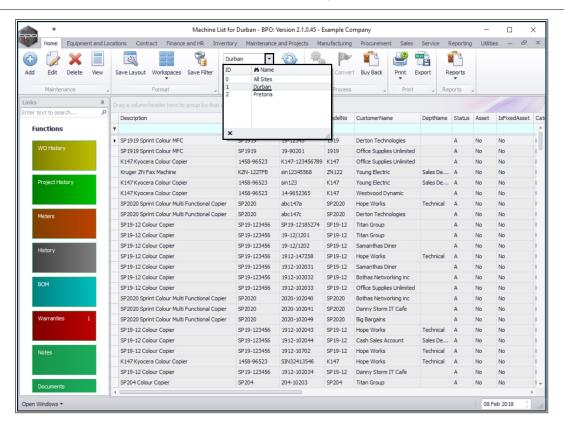


• The Machine List for [] screen will be displayed.

THE SITE AND STATUS FILTERS

Note: You do not need to select the Site or Status to access this report - you can set both filters to All.
However, you may wish to narrow your selection parameters, in which case you can select the Site and /or the Status which contain the asset you wish to view.

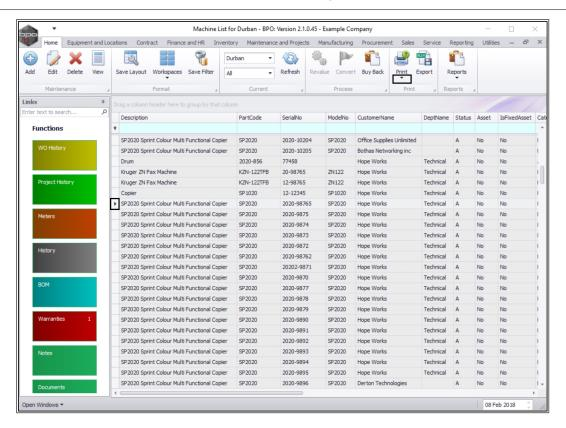




SELECT PRINT OPTION

- Select the row of the asset for which you wish to print a Detail Report.
- Click on the **drop-down arrow** in the **Print** icon.



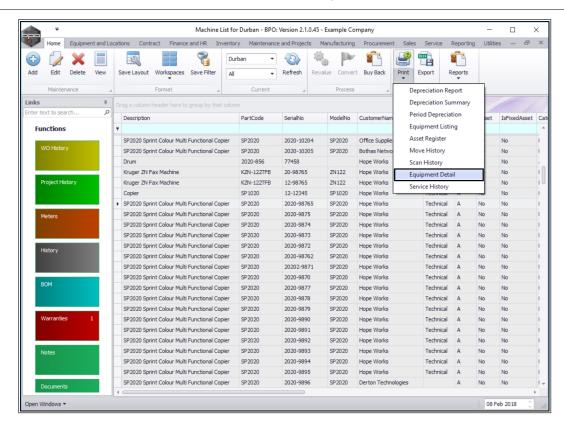


• The **Print options menu** will be expanded.

SELECT EQUIPMENT DETAIL OPTION

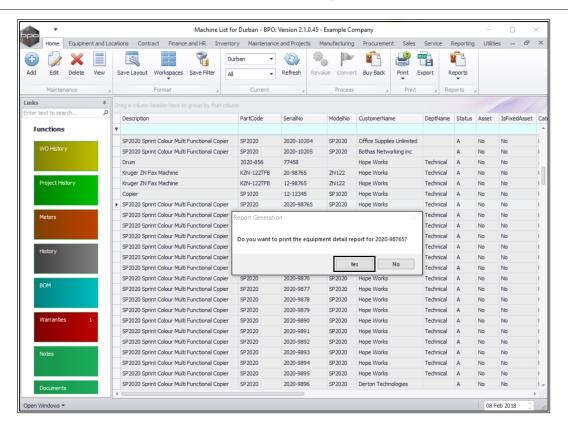
• Click on Equipment Detail.





- A Report Generation message box will pop up asking;
 - Do you want to print the equipment detail report for
 []?
- · Click on Yes.

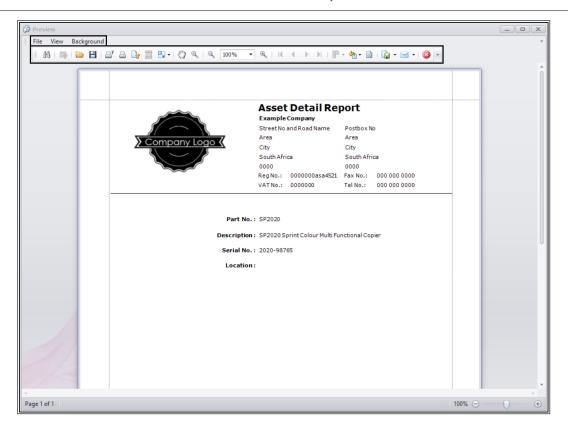




SELECT REPORT OPTIONS

- The Report Preview screen will be displayed.
- From here you can View, Print, Export or Email the Asset Detail Report.
- Close the Report Preview screen when done.





MNU.007.030