We are currently updating our site; thank you for your patience.

STATIC DATA

STATIC DATA - SALES: CREDIT TERMS

Ribbon Access: Configurator > Static Data > Static Data



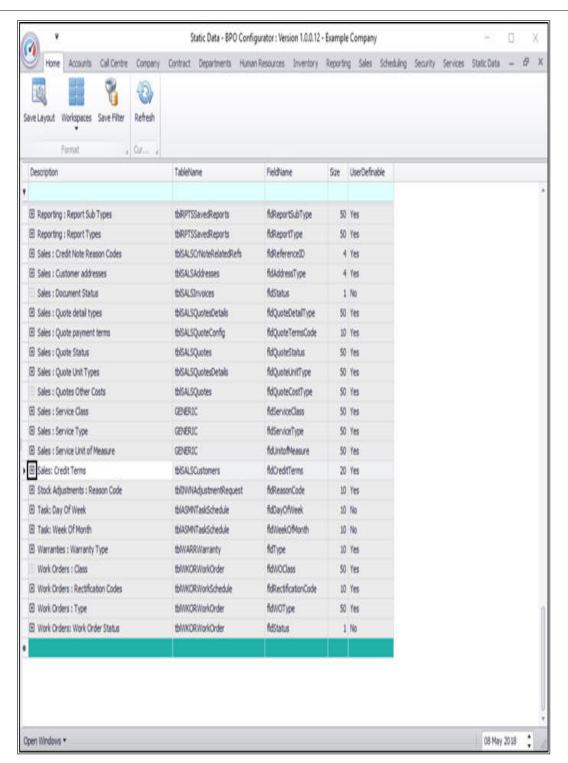




FIND THE SALES: CREDIT TERMS ROW

- The **Static Data** listing screen will be displayed.
- Use the **filter row** or **scroll down** the list until you find the **Sales: Credit Terms** row.
- Click on the **expand** icon in this row.

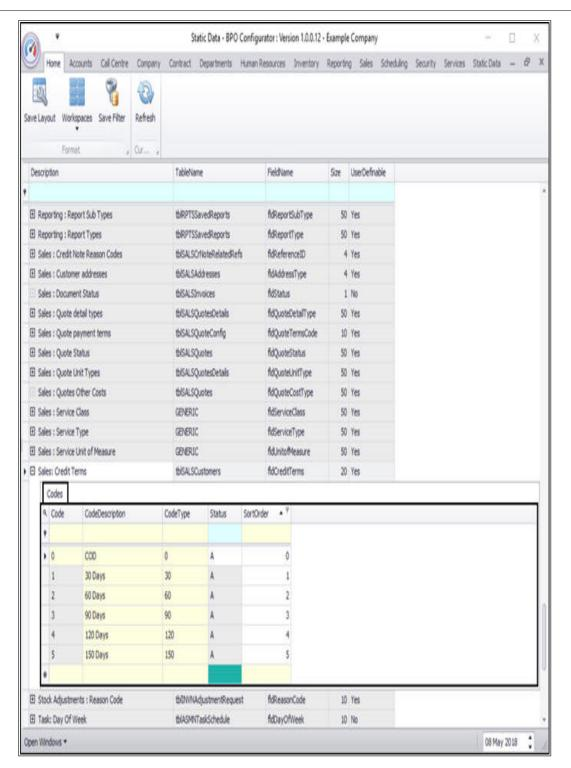






- The Sales: Credit Terms **Codes** frame will be expanded.
- Here you can view a list of sales credit terms types currently on the system.



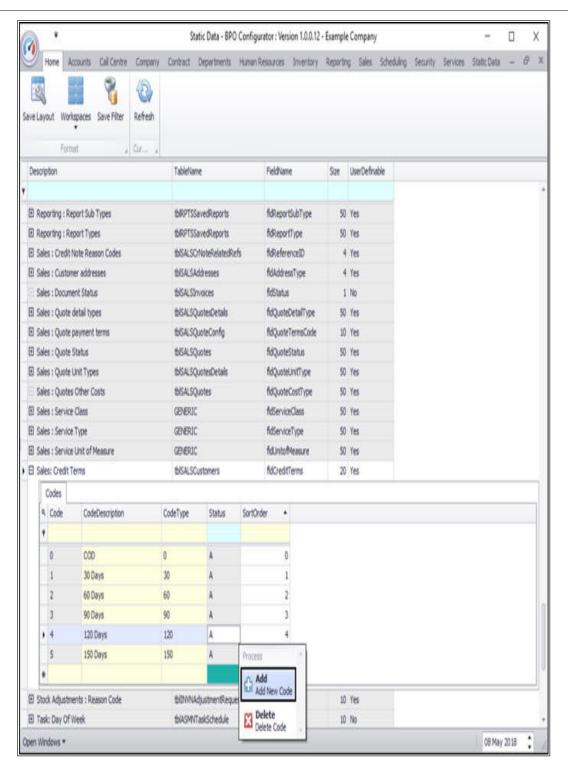




ADD A CREDIT TERM

- Right click anywhere in a row of the Codes data grid.
- A **Process** menu will pop up.
- Click on **Add** Add New Code.

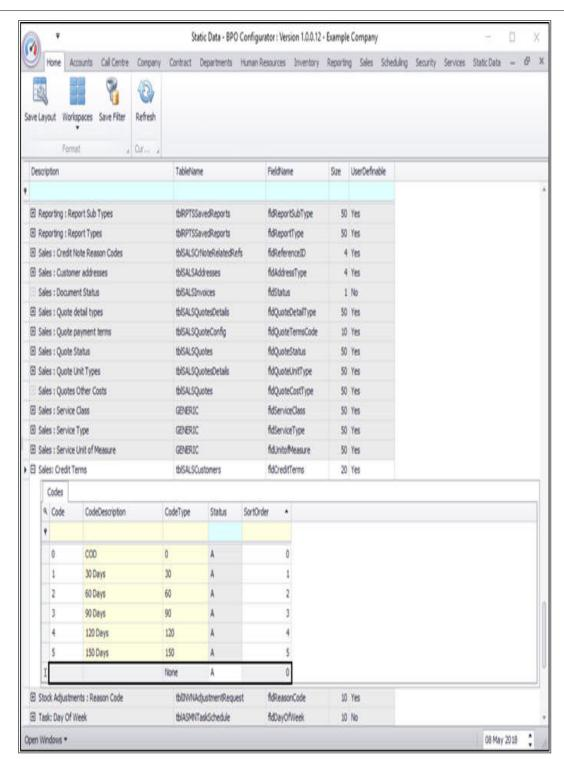






- The **final row** in the Codes data grid will now be **'activated'**.
- The **Code Type**, **Status** and **Sort Order** columns will now be populated.

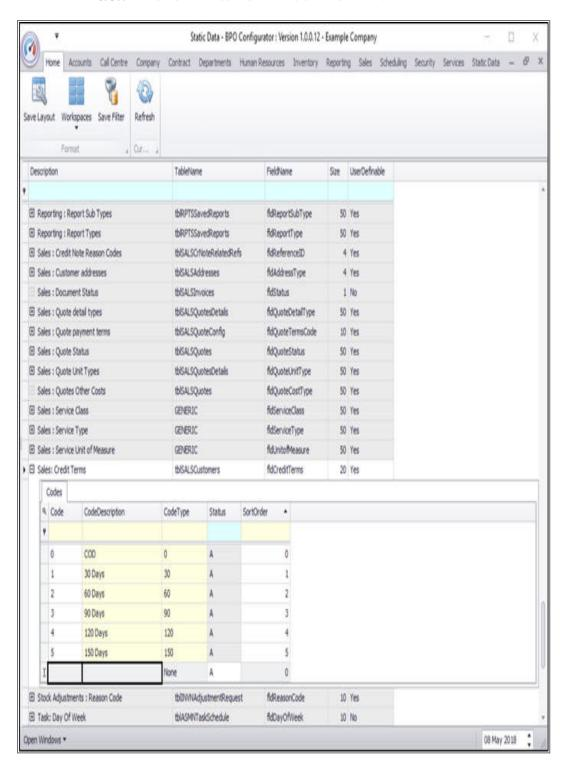




 Code: Click in this text box and type in a code specific for this new sales credit terms.



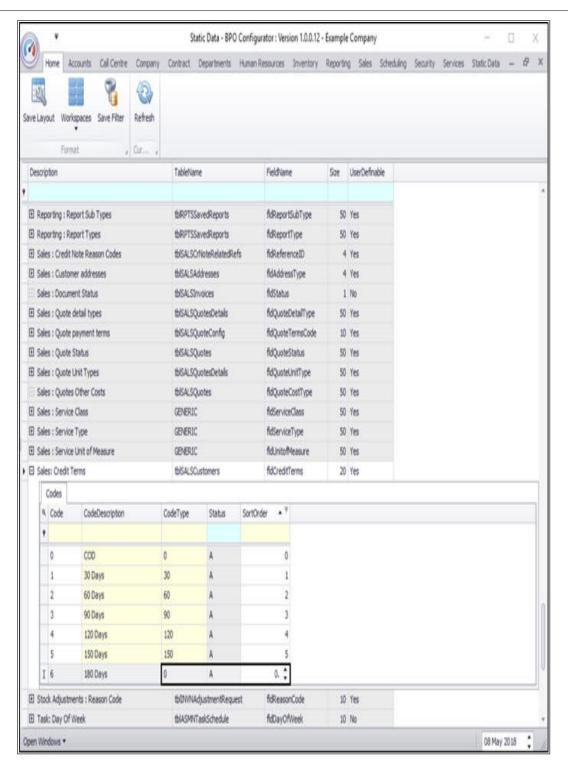
• Code Description: Click in this text box and type in a description for this new sales credit terms code.





- Code Type: This can remain as None.
- Status: This will auto populate with A Active.
- **Sort Order:** Click in this text box and either type in or use the arrow indicators to select the sort order for this new sales credit terms code.
 - Note: The sort order is the order in which this new Credit Term will appear in the Credit Terms dropdown list in BPO2. If each Credit Term has the same number e.g. 0 or 1, then the drop-down list will usually default to an alphabetical order in BPO2. If you wish the Credit Terms to be listed in a certain order then number each one in the order that you wish to view them.



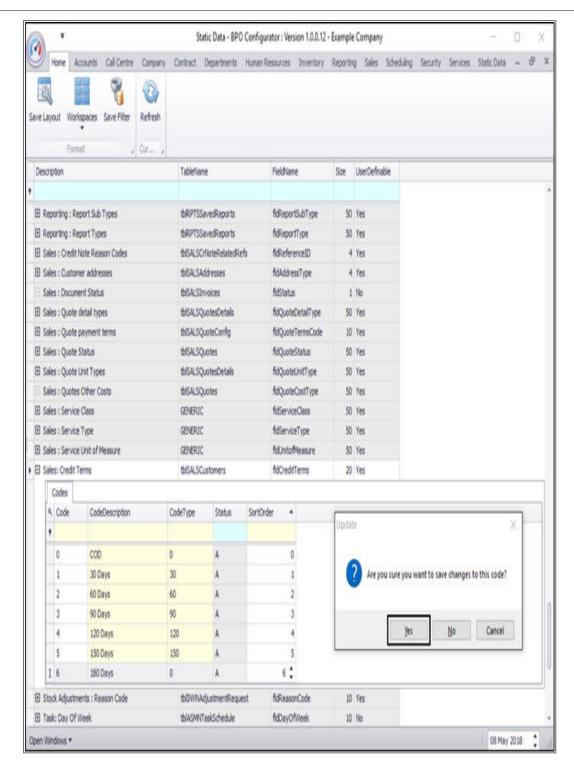




SAVE CREDIT TERM DETAILS

- When you have finished adding the new sales credit terms code details, either press Tab or Enter on your keyboard or click outside of the data grid.
- An **Update** message box will appear, asking;
 - Are you sure you want to save changes to this code?
- Click on Yes.

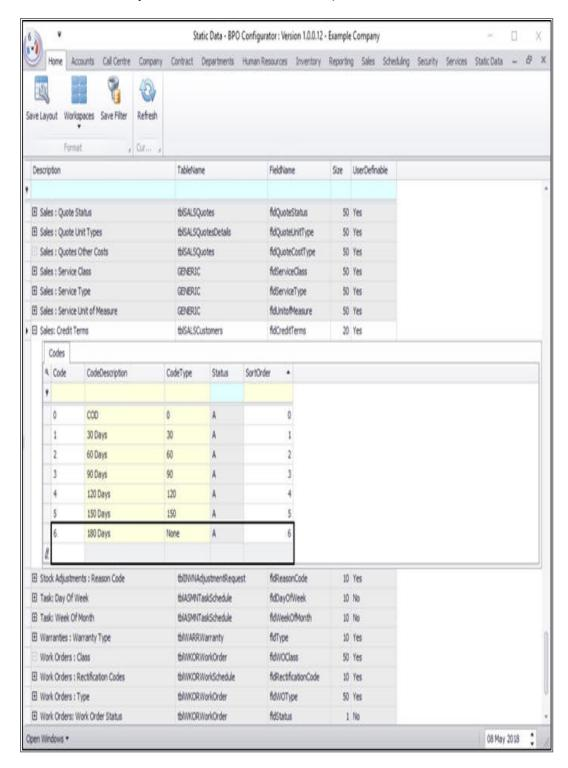




• The new sales credit terms code will be **saved** and a **new row** will be added to the **Codes** data grid.



• Collapse the Codes frame when you are done.



MNU.108.036