

We are currently updating our site; thank you for your patience.

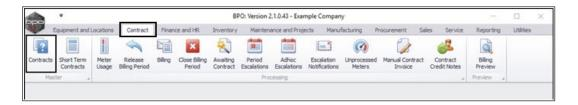
CONTRACT

FIND SERIAL NUMBER

Using the **Find** options in the Contract Listing screen, makes it easier to find a contract across multiple Sites.

The **Find Serial No.** functionality can be used when a client has the **serial number** of a machine at hand but does not know the linked contract number.

Ribbon Access: Contract > Contracts

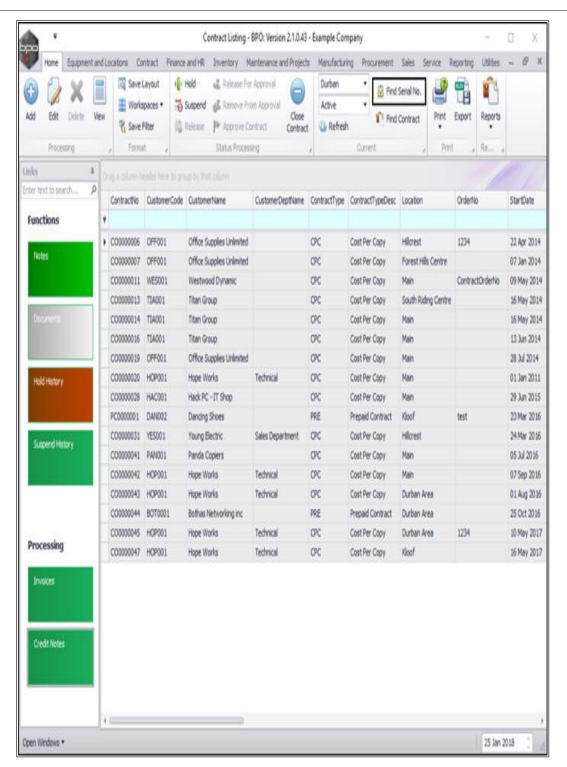


The **Contract Listing** screen will be displayed.

- Note: You do not need to select the Site or Status before starting this process, especially with multi-site configuration. However, this functionality will still work if you have already selected either one.
- Click on Find Serial No.



Find Serial Number



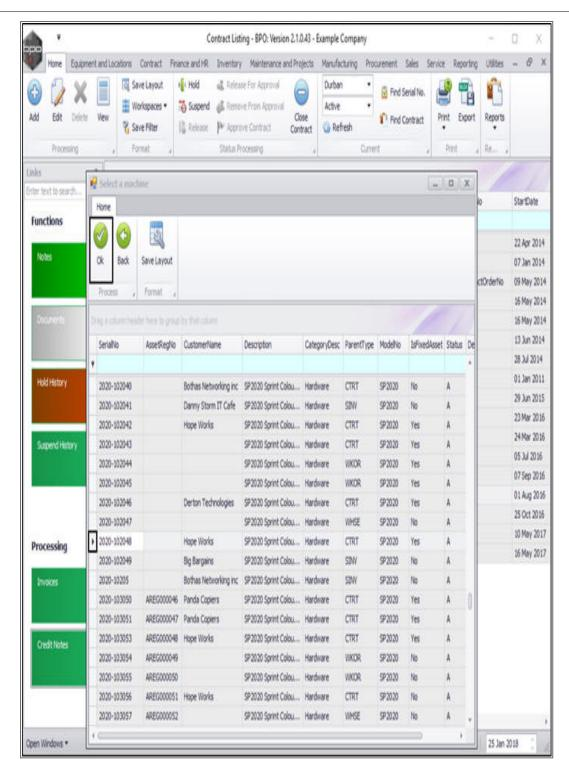


SELECT SERIAL NUMBER

- A **Select a machine** screen will pop up.
- $\bullet\;$ Select the ${\bf row}$ of the ${\bf serial\;number}$ where you wish to find the linked contract.
- Click on Ok.



Find Serial Number



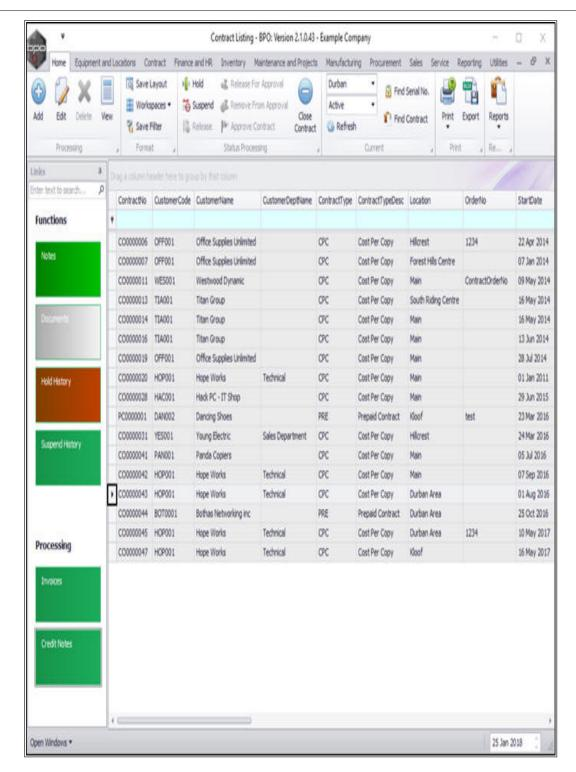


FIND FILTER RESULTS

- The system will find the linked contract and point it out with the row selector.
 - Note: If no record is selected by the system, then the serial number is not linked to a Contract.



Find Serial Number



MNU.112.033