

We are currently updating our site; thank you for your patience.

# **SERVICE**

### **CALL ADMINISTRATION - PEND A CALL**

The Call Administration screen is part of the Extended Call Centre - Version  ${\sf Compatibility}^1$ 

A call can be placed in a **Pending** status by the Call Centre.

Pending differs from Hold, in that work will be stopped to resolve a **company** issue e.g. there is no stock available to complete the work. The <u>SLA Monitor</u> will continue to run. Refer to <u>Calls</u> - <u>Release</u> a <u>Call</u> for information on how to release a call from pending.

Using <u>Tech Connect</u>, the call will be placed in the **Pending** status when the technician selects <u>End Work</u> on his device, with the <u>Resolution Action</u> as **Unresolved**.

### THE CALL ADMINISTRATION SCREEN

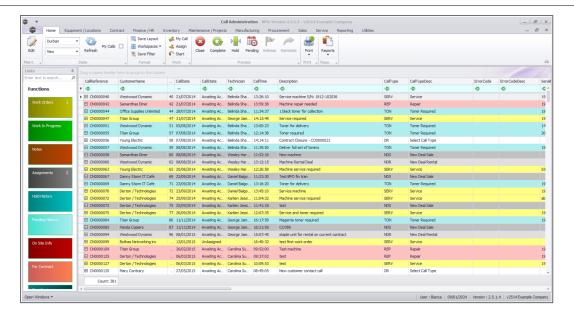
#### Ribbon Select Service > Call Administration



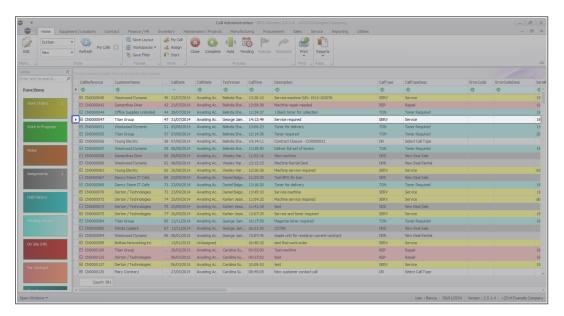
• The **Call Administration** screen will be displayed.

<sup>&</sup>lt;sup>1</sup>BPO2 v2.5.1.3 or higher.





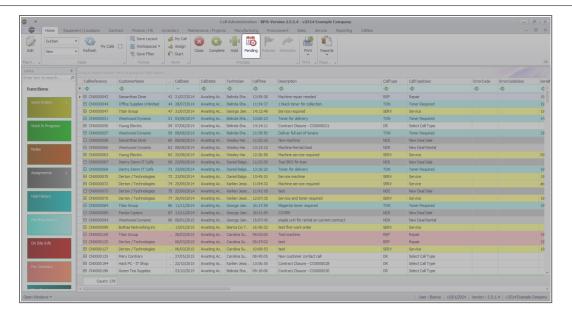
• Click on the row selector of the call you would like to work with.



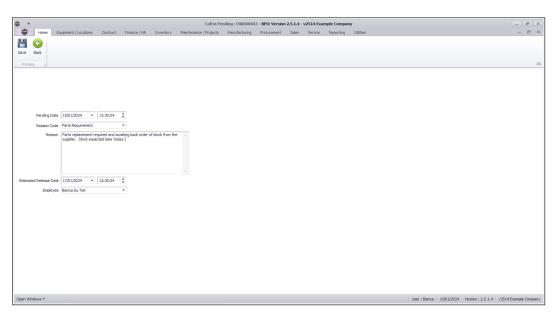
# PLACE A CALL IN PENDING

• Click on the **Pending** button.





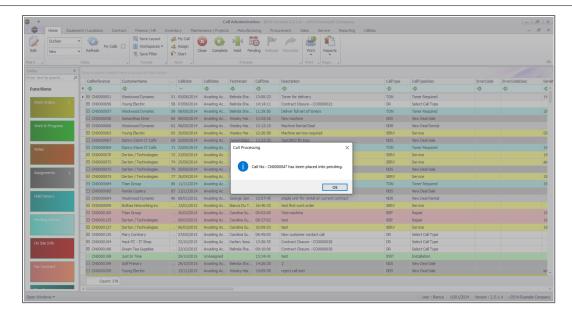
• The Call in Pending maintain screen will come up.



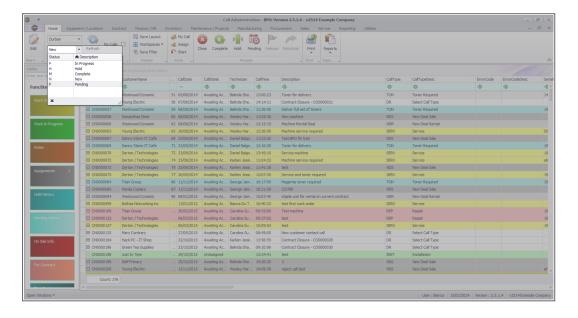
For a detailed handling of this topic refer to Calls - Move to Pending Status

- On **Save** a message box will come up, noting:
  - Call No: [call ref no]has been placed into pending.





 The call will set to On Hold and can be found by using the Hold status filter.



#### **Related Topics**

- Service Introduction to Call Administration
- Call Administration Edit a Call
- Call Administration My Calls



- Call Administration Assign a Call
- Call Administration Start or End Work
- Call Administration Close a Call
- Call Administration Complete a Call
- Call Administration Hold a Call
- Call Administration Pend a Call
- Call Administration Release a Call
- Call Administration Reinstate a Call

MNU.124.008