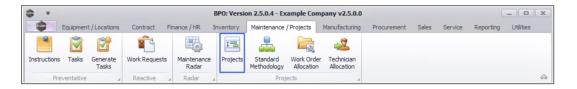


We are currently updating our site; thank you for your patience.

PROJECTS

PROJECTS - SERVICES

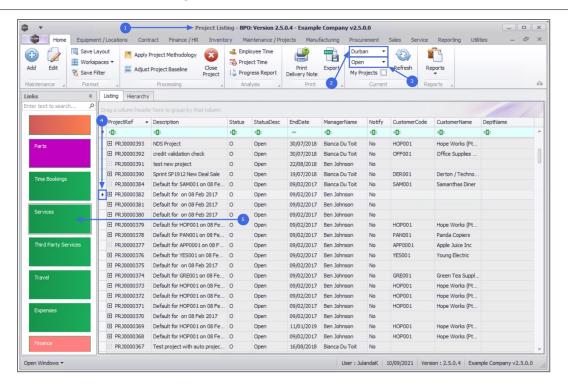
Ribbon Access: Maintenance / Projects > Projects



- 1. The **Project Listing** screen will be displayed.
- 2. Select the **Site** where the project can be located.
 - The example has **Durban** selected.
- 3. Select the **Status** for the project whose services you wish to view.
 - The example has **Open** selected.
- 4. Click on the **row** of the project you wish to view services for.
- 5. Click on the **Services** tile.



Projects - Services



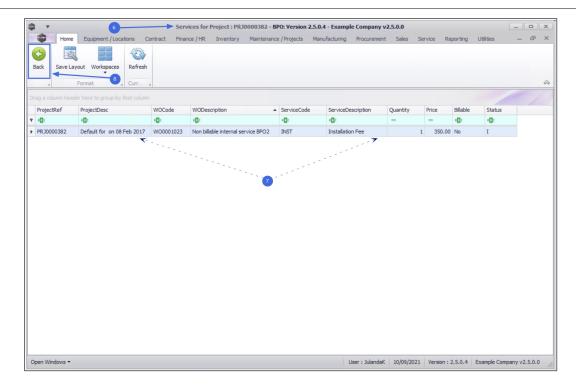
6. The Services for Project: [project ref number] screen will be displayed.

Note that this is a View only screen and no changes can be made to the information listed here.

- 7. From this screen you will be able to view all the Service information linked to a Work Order for a selected project.
- 8. Click on **Back** to return to the Project Listing screen.



Projects - Services



MNU.058.062