

We are currently updating our site; thank you for your patience.

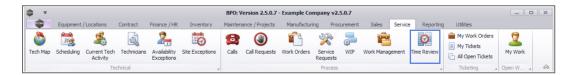
# **SERVICE**

## TIME REVIEW - INVOICE WORK ORDER

A work order linked to **call**, a **project** or a **standalone** work order can be invoiced from the **Time Review** screen.

- Only Regular Hours are billable.
- Time marked as Reviewed will be invoice.
- All billable items linked to the selected call will display on the invoice.

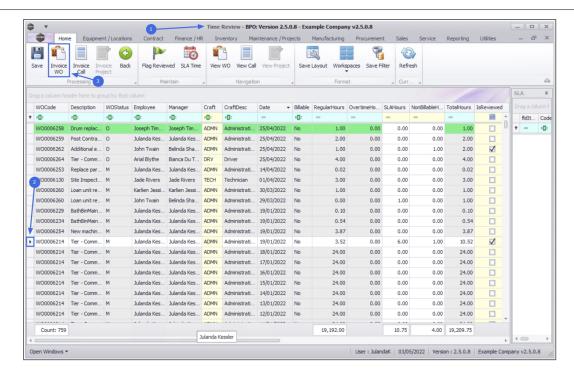
#### Ribbon Access: Service > Time Review



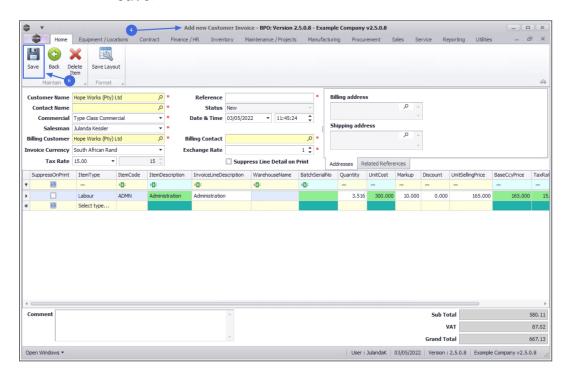
- 1. The **Time Review** screen will be displayed.
- 2. Click on the **row** of the work order you wish to invoice.
  - A work order can be listed twice when two different employees logged time against the work order.
  - A work order can be listed twice if the same employee logged time
- 3. Click on Invoice WO.
  - The example has 3.52 Regular Hours and Time has been flagged as Reviewed.



### Time Review - Invoice Work Order



- 4. "The Add new Customer Invoice screen will display." on page 2
- 5. **Note** that some of the fields on the invoice will be auto populated.
- 6. Add or Edit the information to the Customer Invoice as required and click on Save.

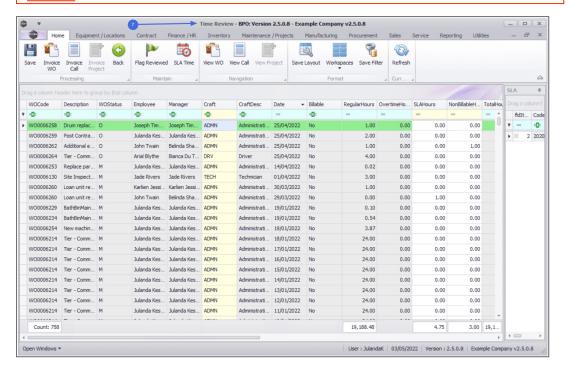




### Time Review - Invoice Work Order

- 7. You will return to the **Time Review** screen.
- 8. The time record that was invoiced will be removed from the screen.

To view the invoice and for further processing, refer to <u>Introduction to Sales</u> <u>Invoices</u>.



#### **Related Topics**

- Time Review Invoice Call
- Time Review Invoice Project

MNU.075.003