We are currently updating our site; thank you for your patience.

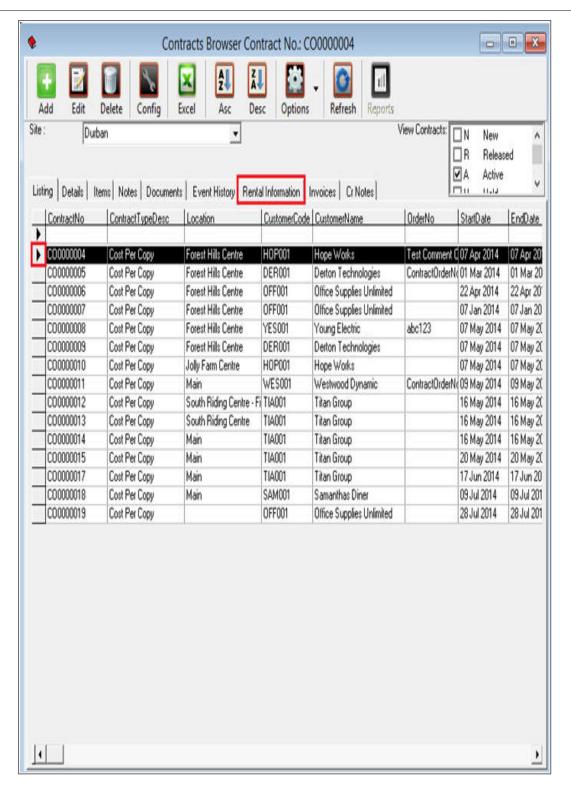
CONTRACTS

RENTAL CALCULATOR

Ribbon Access: Contract > Contracts

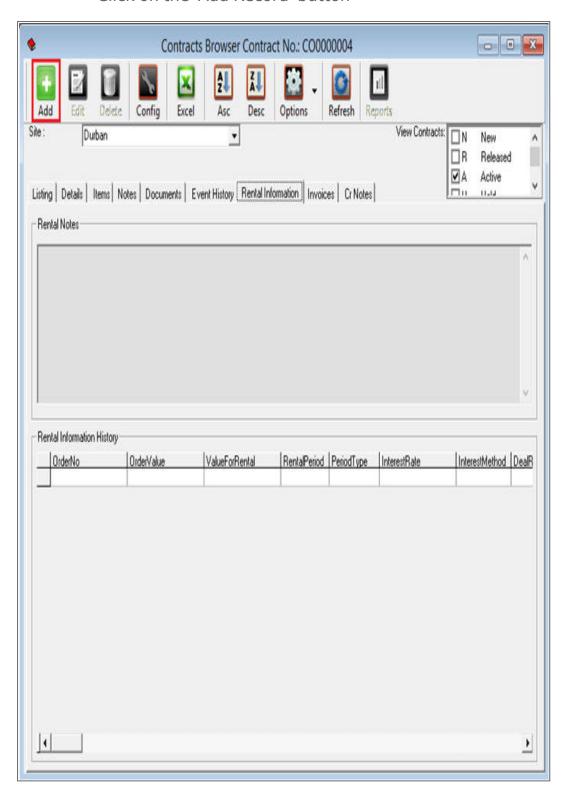
- Select the Site
- Click on the 'Row Selector' in front of the contract.
- Click on the 'Rental Information' tab.







· Click on the 'Add Record' button

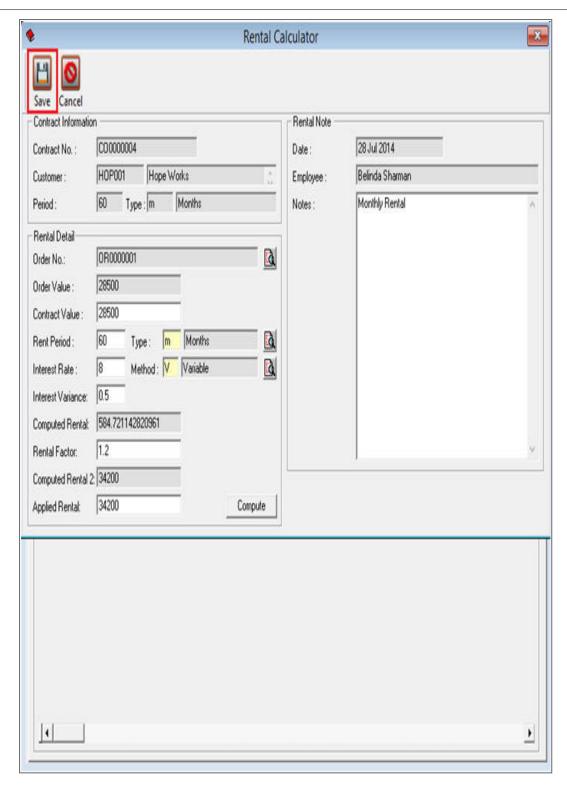


TECHNOLOGIES

Rental Calculator

- The Rental Calculator screen will come up.
- Click on the 'Save Record' button.
 - Note: This calculates the Rental amount. It does not add or adjust your current rental fee. You will still need to add a Rental Fee on the Contract Item.
 - This Rental Information History is required in order to use the 'Interest Rate Adjustment' functionality.
- Add a *Note* to define this rental structure.
- Rental Factor: Type in a rental factor, if required. Select 'Compute' this will calculate the Contract Value withe the rental factor for the 'Applied Rental'.
- Computed Rental: This field will populate when you select the Order No. Any changes to the Contract Value, etc. means you'll need to click on 'Compute' to recalculate this field.
- Type in an *interest variance*, if required.
- The *Interest Rate* is populated by the latest effective <u>interest rate</u> configured on the system.
- The *Rental Period* pulls through from what is configured on the contract.
- The *Sales Order* and *Contract Value* will pull through. You can change the contract value if required.
- Search for and select the 'Sales *Order*' for the New Deal that was raised to create this contract.





MNU.112.042