

We are currently updating our site; thank you for your patience.

CONTRACT

AGGREGATE BILLING (PRE V2.3.0.0)

BPO2 now accommodates aggregate billing.

Where the previous aggregate billing work-around was used, with **Aggregate Meter Definitions**, these contracts should now be reviewed and configured as described in the manual below.

Contracts <u>cannot</u> be configured for **aggregate billing** where the customer is **consolidated**.

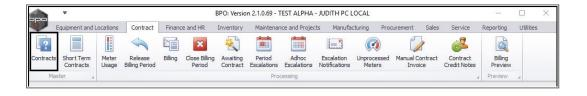
Fees - contract **item fees** are still charged / calculated separately.

Meters

- Meter min (minimum) billing is global per meter type.
- Each meter type should be configured with the <u>same</u> cost per copy charges on <u>each</u> machine on the contract.
- An aggregate billing contract only supports a <u>single billing cus</u>tomer on meters.

The Aggregate Billing flag can be found in the **Contract Info** panel in the **Add New Contract** screen (when creating a new contract) or the **Maintenance for Contract No.:** [] screen (when editing an existing contract).

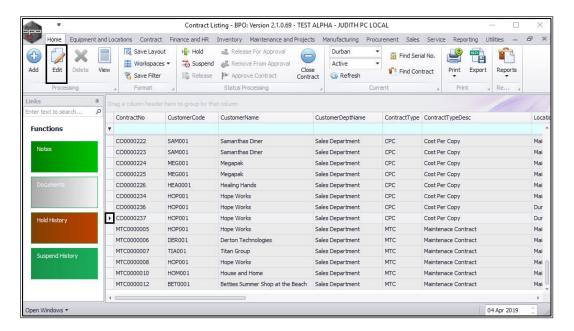
Ribbon Access: Contract > Contracts





The **Contract Listing** screen will be displayed.

- Click on the row selector in front of the contract you wish to view.
- · Click on Edit.



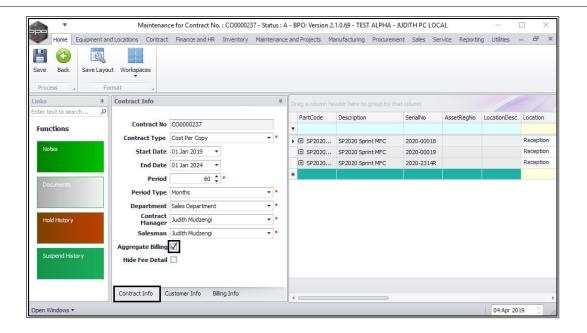
The Maintenance for Contract No.: [] screen will be displayed.

THE AGGREGATE BILLING FLAG

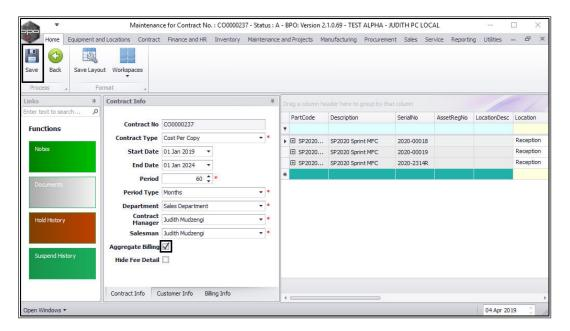
 Click on the Contract Info tab and check whether the Aggregate Billing flag is selected.



Aggregate Billing (pre v2.3.0.0)



Note: If the Aggregate Billing flag is <u>not</u> selected, select it and click on **Save**.

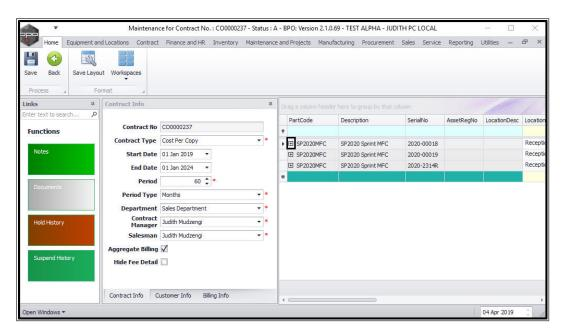


THE ITEMS FRAME

In the Maintenance for Contract No.: [] screen,



 Click on the expand button in the row of a Part Code linked to the contract.



The **Item** frames will be expanded.

- 1. Here you can view details of the:
 - Fees
 - Meters
 - Inclusions and
 - Contacts

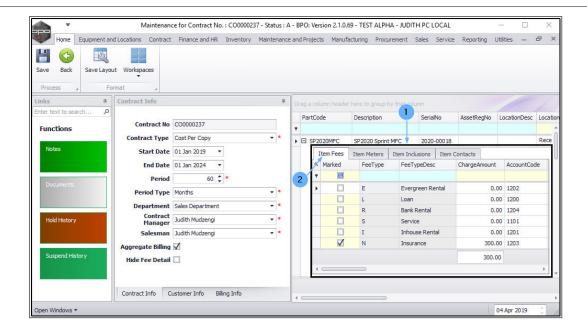
linked to the selected item.

ITEM FEES

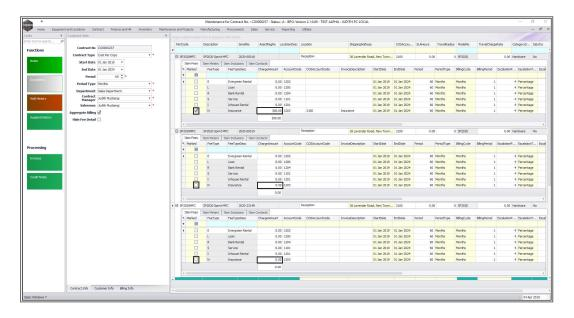
2. Select the Item Fees tab.



Aggregate Billing (pre v2.3.0.0)



- If you have 1 global fee to charge for <u>all</u> machines, then link that fee to the first machine on the contract.
 - In this example, the customer will be billed a R300 insurance fee for all three machines on the contract but only the first machine contains the Insurance amount.



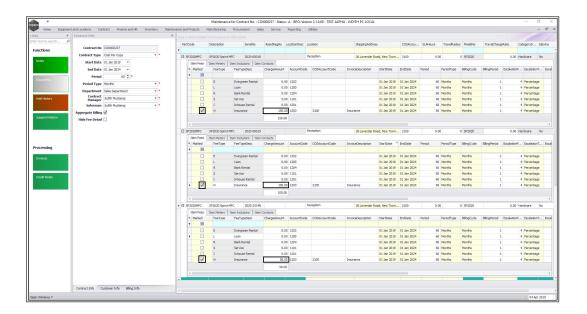


 If each machine has <u>its own</u> insurance charge, then linked those fees accordingly.

For example;

Serial No: 2020-00018 the charge is R150
Serial No: 2020-00019 the charge is R100
Serial No: 2020-2314R the charge is R50

This will bill the client **R300** in total, but this charge will be **split** per machine.



ITEM METERS

Example:

1. Mono:

2. **Min Billing**: R500 (for all three machines)

2. **Min Quantity**: 3000 copies (across all three machines)

3. **Copy Charge**: 5c after total usage of 3000 (across all 3 machines)



4. Colour:

5. No Min Billing or Free Copies

6. Copy Charge: 10c

The configuration must be exactly the same on each machine:

• For serial no.: 2020-00018

1. Mono Meter

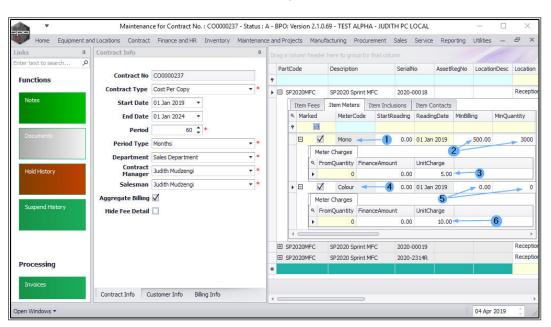
2. Min Billing: R500, Min Qty: 3000

3. Copy Charge: 5c

4. Colour Meter

5. Min Billing: 0, Min Qty: 0

6. Copy Charge: 10c



• For Serial No,: 2020-00019

1. Mono Meter

2. **Min Billing**: R500, **Min Qty**: 3000

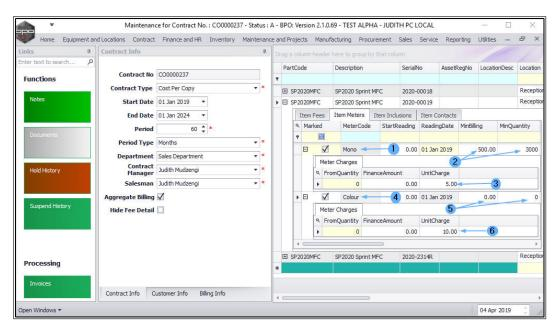
3. Copy Charge: 5c



4. Colour Meter

5. Min Billing: 0, Min Qty: 0

6. Copy Charge: 10c



• For serial no,:2020-2314R

1. Mono Meter

2. Min Billing: R500, Min Qty: 3000

3. Copy Charge: 5c

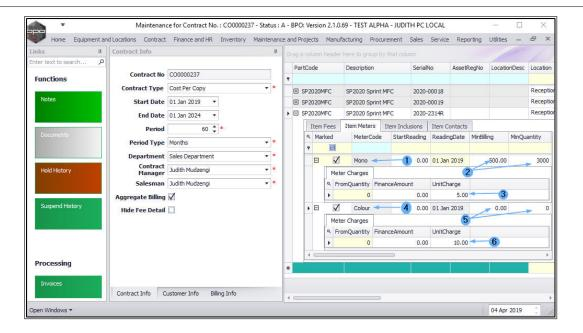
4. Colour Meter

5. Min Billing: 0, Min Qty: 0

6. Copy Charge: 10c



Aggregate Billing (pre v2.3.0.0)



MNU.112.052