

We are currently updating our site; thank you for your patience.

SERVICE

CALL ADMINISTRATION - CALL SALES CREDIT NOTES

The Call Administration screen is part of the Extended Call Centre - Version ${\sf Compatibility}^1$

The **Credit Notes** tile is a quick way to navigate to the list of Credit Notes related to the selected call.

THE CALL ADMINISTRATION LISTING SCREEN

Ribbon Select Service > Call Administration

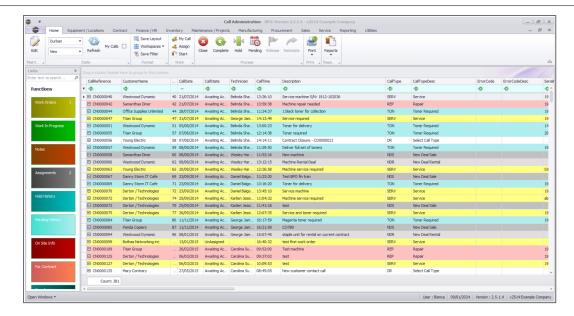


• The Call Administration screen will be displayed.

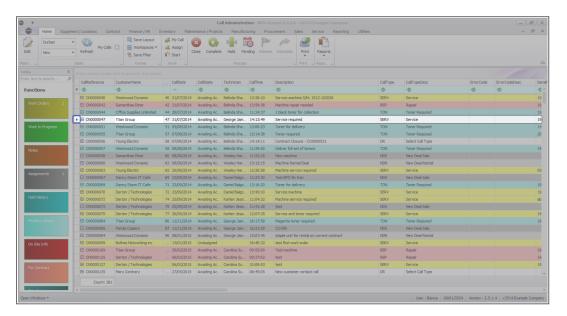
¹BPO2 v2.5.1.3 or higher.



Call Administration - Call Sales Credit Notes



• Click on the row selector of the call you would like to work with.

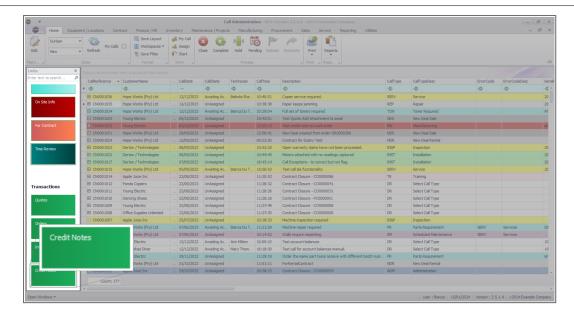


CREDIT NOTES

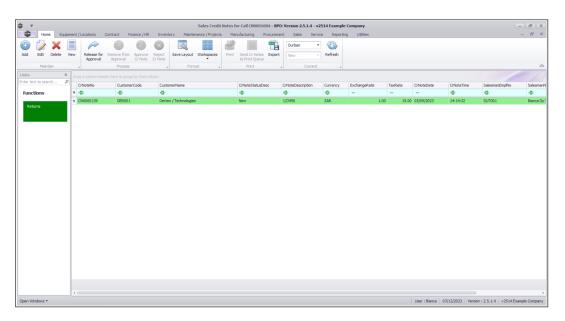
• Click on the Credit Notes tile.



Call Administration - Call Sales Credit Notes



• The **Credit Notes** listing screen will open displaying the Credit Notes related to the selected call.



For a detailed handling of this topic refer to Calls - Add a Credit Note

Related Topics



Call Administration - Call Sales Credit Notes

- Service Introduction to Call Administration
- Call Administration Edit a Call
- Call Administration My Calls
- Call Administration Assign a Call
- Call Administration Start or End Work
- Call Administration Close a Call
- Call Administration Complete a Call
- Call Administration Hold a Call
- Call Administration Pend a Call
- Call Administration Release a Call
- Call Administration Reinstate a Call

MNU.124.028