

We are currently updating our site; thank you for your patience.

PROCUREMENT

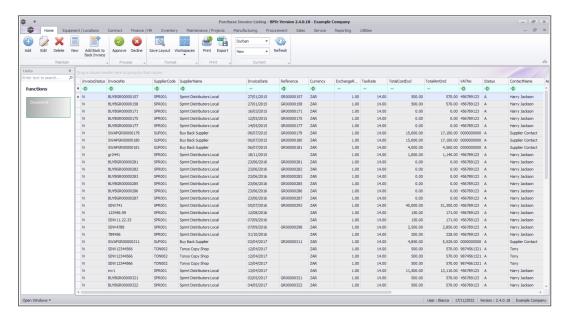
VIEW SUPPLIER INVOICE

This displays the Supplier Invoice detail in View Only mode.

Ribbon Select Procurement > Invoices



The **Supplier Invoices Listing** screen will be displayed.



Select the Site

Your employee user record should be linked to a default site. In this case, the site will auto populate with this default, otherwise the site must be manually selected.



View Supplier Invoice

Another site can be selected, if required, and if you have the security rights to access the site.

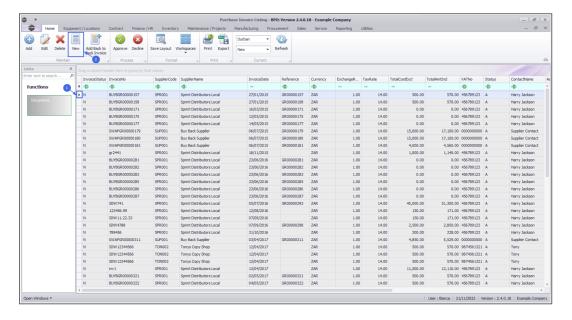
If **All Sites** displays here, then you do not have a default site configured on your user record, and need to select the required site.

Upon opening, this screen will default to the **New** status.



VIEW SUPPLIER INVOICE

- Select the **Supplier Invoice** you wish to edit.
- Click on the View button.

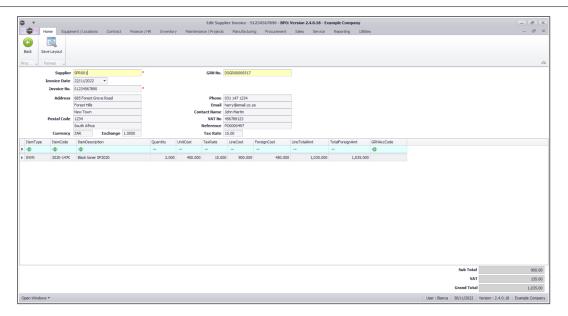


The Supplier Invoice maintain screen will open in read only mode.

• Click on the **Back** button when done.



View Supplier Invoice



Related Topics

Standard Supplier Invoice

- Supplier Invoice Intro
- Add Supplier Invoice
- Edit Supplier Invoice
- Delete Supplier Invoice
- View Supplier Invoice
- Print Supplier Invoice
- Approve Supplier Invoice
- Decline Supplier Invoice
- Supplier Invoice Documents

Back to Back Supplier Invoice

- B2B Supplier Invoice Intro
- Add B2B Supplier Invoice
- Edit (same process as **Edit Supplier Invoice**)
- Delete (same process as **Delete Supplier Invoice**)
- View (same process as View Supplier Invoice)
- Print (same process as Print Supplier Invoice)



View Supplier Invoice

- Approve (same process as **Approve Supplier Invoice**)
- Documents (same process as **Documents for Supplier Invoice**)

MNU.132.011