We are currently updating our site; thank you for your patience.

CONTRACT

ESCALATION NOTIFICATIONS

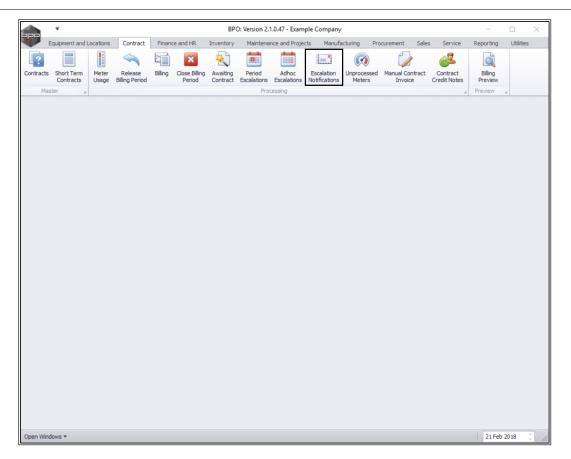
The **Escalation Notification Service** must be installed, configured and running for this functionality.

The escalation notification screen lists all contracts due for escalations in **3** months time.

The Notification is sent to the Customer Invoice Delivery method contact person, configured on the Customer.

Ribbon Access: Sales > Orders



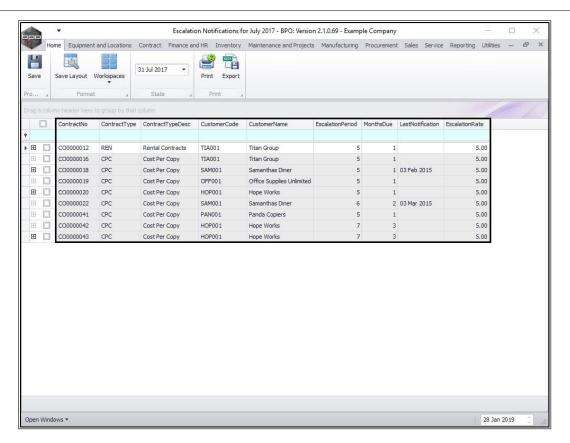


The **Escalation Notifications for** [] screen will be displayed.

NOTIFICATION SCREEN OVERVIEW

This screen will list **all** the contracts that are due to escalate in **3** months time.

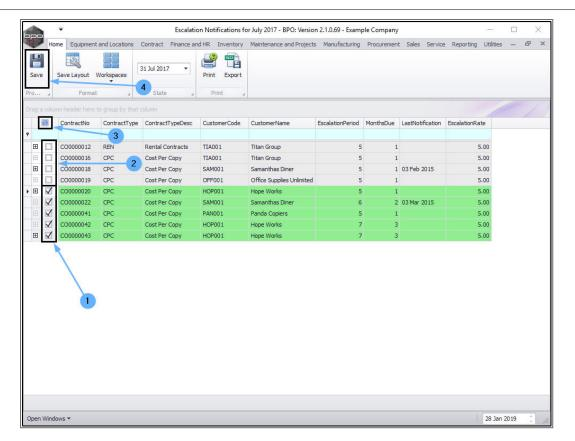




SELECT CONTRACTS FOR NOTIFICATION

- 1. Click on the **check box** in the row of the **contract** where you wish to notify customers of any escalation.
- 2. Un-tick the check box in the row of the contract where you do <u>not</u> wish to notify the customer of any escalation.
- 3. You can also tick the **Select All** check box if you wish to notify customers for **all** contracts on the list or **un-tick** this check box if you do not wish to notify any customers.
- 4. When you have made your selections, click on **Save**.

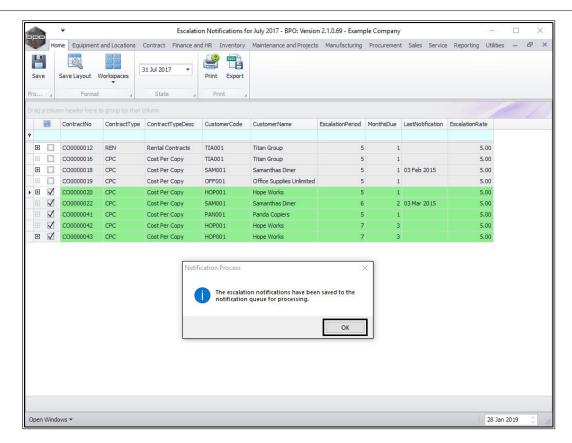




NOTIFICATION QUEUE

- A Notification Process message box will pop up informing you that;
 - The escalation notifications have been saved to the Notification queue for processing.
- · Click on OK.

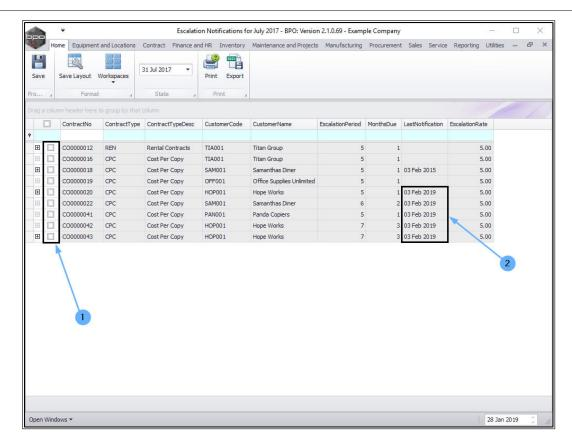




The **Escalation Notifications** screen will refresh.

- 1. All the check boxes will be cleared.
- 2. The **Last Notification** column will be updated to display the date that the notification(s) were sent to the Notification queue.

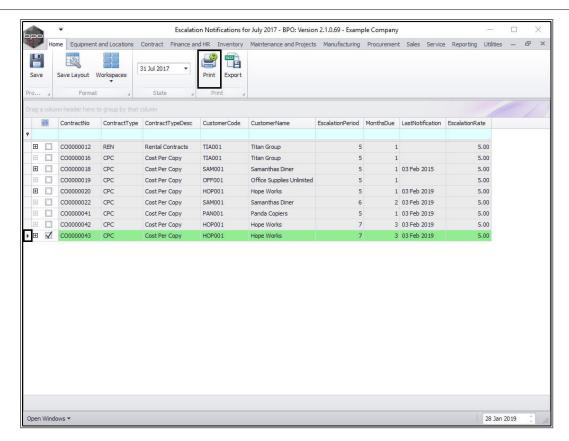




PRINT THE ESCALATION NOTIFICATION LETTER

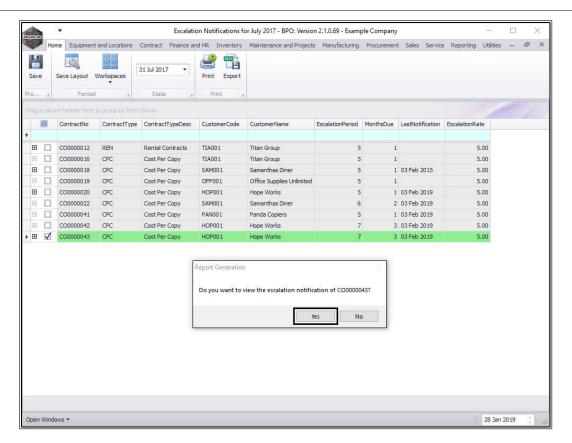
- 1. Select the **row** of the **Contract No.** where you wish to view the **Noti- fication letter**.
- 2. Click on Print.





- A Report Generation message box will pop up asking;
 - Do you want to view the escalation notification of[]?
- · Click on Yes.





ESCALATION NOTIFICATION LETTER (PAGE 1 EXAMPLE)

The **Report Preview** screen will be displayed.

1. From here you can **View**, **Print**, **Export** or **Email** the Escalation Notification.

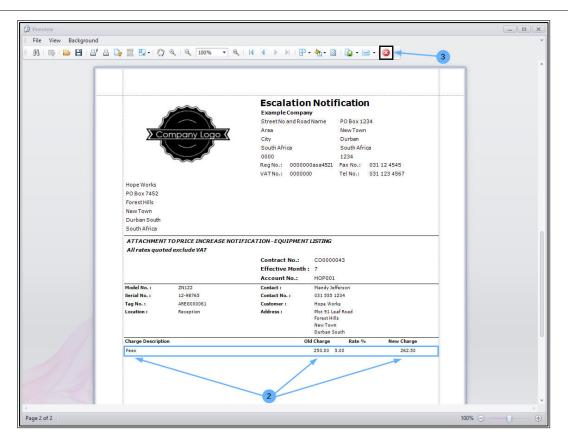




ESCALATION NOTIFICATION LETTER (PAGE 2 EXAMPLE)

- 2. In this second page, you can view the **Charge Description**, as well as the **Old Charge** amount and the **New Charge** amount.
- 3. Close the screen when you are done.





MNU.137.001